

COLLECTION





# BECAUSE DETAILS MATTER...

There it stands. Handmade, flawlessly finished and painted in that colour that you can't help but smile at, but your cabinetry's not finished, yet. Enter handles, knobs, latches and pulls – those finishing touches that enhance your cabinetry's artisanship and elevate its design, instantly and effortlessly.

Curated into three core collections, first you'll discover Elements. Think of these as elegant but also entry-level in terms of

price before moving into Core and finally The Refined Collection, our most premium handles of all.

To make choosing your handles as easy as possible, we've also grouped handles that share the same design language within each edit. Take Didsbury from our Core Collection, There's the knob, the bar and T-bar, so that you can have the same style of handle across your room but with subtle variation. You might want the bar handle

on a drawer stack but knobs on a countertop cabinet, and this way, you'll satisfy both function and form.

From polished bright copper to smooth matt black and from contemporary chrome to classic cast iron, there's a world of options in the pages that follow.



ELEMENTS COLLECTION



**CORE** COLLECTION



REFINED COLLECTION



CHOOSING THE RIGHT HANDLE FOR YOU





THE

## ELEMENTS

COLLECTION

Think of handles like punctuation. What do you want them to do to your decor? To encourage you to pause as your eye moves around the room? To raise eyebrows, cause a stir and change the pace? To round things off and bring your decor to a calm, considered conclusion? With the combination of affordable materials and on-trend finishes in our Elements Collection you can instantly enhance your aesthetic, because it's the little touches that matter just as much as the large...

#### Belgrave







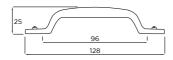




AGED BRASS SATIN NICKLE

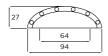


Belgrave Bow Handle





Belgrave Cup Handle





Belgrave Knob





20



#### Darley | Cup Handle






















#### Hoxton


















ANTIQUE BRONZE















#### Brandon

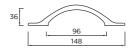






Brandon Bow Handle

Brandon Knob





#### **Holmes**





Holmes D-Handle

Holmes Knob





#### Chelsea








Chealsea Knob

Chelsea D-Handle







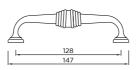


### Canterbury





Canterbury T-Bar Handle











#### Barton



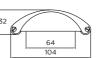
















Barton Knob





#### Arlington









Arlington bar Handle

Arlington T-bar Handle







#### Weel | T-bar Handle









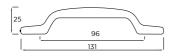
#### **Portland**

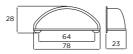




Portland Cup Handle

Portland Knob





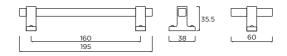




#### Dartmouth



Darthmouth T-Bar Handle
















BRUSHED BRASS

Lloyd D-Handle



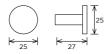


Lloyd Cup Handle





Lloyd Knob





#### Dalton | D Handle











#### Leven | Bar Handle








#### Potto | D-Handle









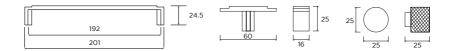


#### **Dunston**





Dunston Knob












#### Claremont



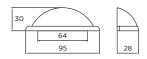


Claremont D-Handle





Claremont Cup Handle






Claremont Knob





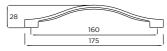
#### Melton





### Leven | Bow Handle

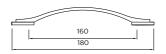




#### Kirkby | Bow Handle










#### Harton



AGED BRASS



Harton BowHandle





Harton Cup Handle







Harton Knob

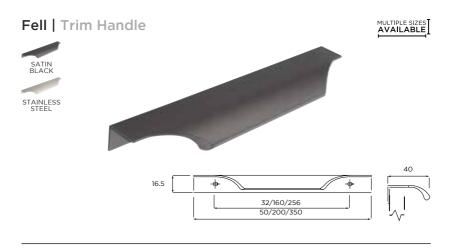




32









































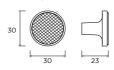



Yarm Pull Handle





Yarm Knob

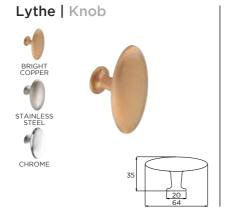














Wath | Knob





#### Yeadon



CHROME



BLACK SATIN



Yeadon Square Knob



Yeadon Circle Knob


















Yard Bow Handle



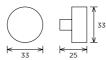


Yard Cup Handle





Yard Knob











HANDLES SHOWN: HEXHAM COLLECTION

**WORKSURFACE SHOWN:**STRATA QUARTZ - STRATA ABSOLUTE MARBLED WHITE

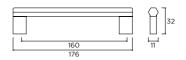
COLOUR SWATCH SHOWN: CADET

# Hexham



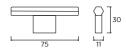


Hexham Bar Handle




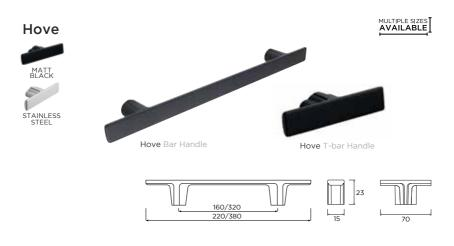


Hexham T-Bar Handle



#### **Bloomfield**





# Marlow | Trim Handle





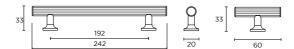


#### Strand





.









# Chatsworth | Knob









#### Cromwell









Cromwell Cup Handle









# Hampshire

























Linton T-bar Handle















## Didsbury



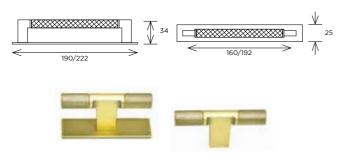


ANTIQUE BRONZE

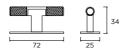


AVAILABLE

Didsbury Bar Handle



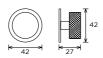
Didbury T-Bar Handle








Didsbury Knob



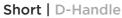


HANDLES SHOWN: DIDSBURY COLLECTION

COLOUR SWATCH SHOWN: REGENTS GREEN





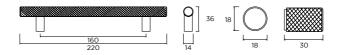








Tarn T-Bar Handle







## Knurled | Bar Handle









# Knurled | Large Bar Handle

MATT BLACK

AGED BRASS

STAINLESS STEEL





448

513

40

## Knurled | T-Bar









## Knurled | Knob














# Knurled | Knob

























## Wellington

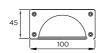








Wellington Knob







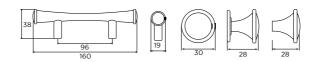






#### **Berwick**











HANDLES SHOWN: WELLINGTON COLLECTION

WORKSURFACE SHOWN: STRATA QUARTZ - ELEGANT CREAM

> COLOUR SWATCH SHOWN: SILVER GREY





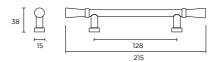
# Skelton



PEWTER

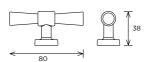


Skelton Bar Handle





Skelton T-Bar Handle





Skelton Knob





# Barnard | Knob













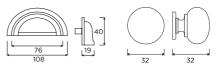


### Collingwood









Collingwood Knob









POLISHED NICKEL



Bedford T-Bar Handle

Bedford Bar Handle

160







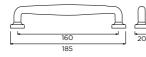
#### Yeal

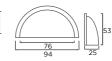






Yeal Knob





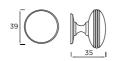


# Scotton | Knob









## Leigh | Bar Handle



POLISHED PEWTER





#### Gales

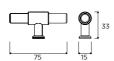






Gales Knob









HANDLES SHOWN: GALES COLLECTION

WORKSURFACE SHOWN: SILESTONE - ETERNAL MARQUINA

**COLOUR SWATCH SHOWN:** OLIVE



## Hampstead



WALNUT &



BRUSHED BRASS

WALNUT & MATT BLACK




BRUSHED BRASS & MATT BLACK

BRUSHED BRASS



Hampstead Bar Handle







Hampstead Knob





28



# CHOOSING THE RIGHT HANDLE FOR YOU



KNOB Single centrally fixed handle



CUP HANDLE Formed shaped handle to slot hand into



T-BAR HANDLE Small T shaped handle



BAR HANDLE Straight bar style handle with two or more fixing points



D-HANDLE D shaped handle with two or more fixing points



BOW HANDLE Curved shaped handle with flat ends



LATCH HANDLE Similar to a door lock with two parts and a catch



DROP HANDLE Two fixed sockets with a vertically rotating central handle



TRIM HANDLE
A strip style handle,
top/side mounted

**Please note:** we take great care in the photography of products illustrated. Due to variables between photographic and print processes, colours and shades may vary from the actual product supplied.

