# SPACE TOWER

The ultimate solution for larder units

**Planning information** 






#### More space in the kitchen

SPACE TOWER can be accessed with impressive ease, provides ample space for provisions and can be tailored to each customer's individual needs, meaning this well-designed larder unit provides optimum support for everyday kitchen use.

# **Product features**

- Versatile larder unit with inner pull-outs
- With shelves for upper areas
- Easy access from three sides
- Individually opening pull-outs allow for a complete overview and convenient removal from above
- Even heavily laden pull-outs only require an impressively light operating force
- High backs and side panels guarantee secure stocking
- Practical inner dividing systems ensure organisation and overview
- Flexible cabinet dimensions possible
- High ease of use with BLUMOTION for silent and effortless closing
- Can be combined with SERVO-DRIVE
- TIP-ON function possible for handle-less fronts







#### Flexible access

All of the pull-outs can be opened individually and are fully visible from above.

Removal is carried out conveniently from above – and this from three sides.

## Flexible storage

Each pull-out can handle loads up to a total weight of 70 kg and can be clearly organised thanks to flexible inner dividing systems.


## Flexible design

SPACE TOWER is flexible in height, width and depth. It can also be adjusted to your individual storage space requirements.

It is easy to work out the fittings and drilling positions you need using the online product configurator – just head to: www.blum.com/configurator

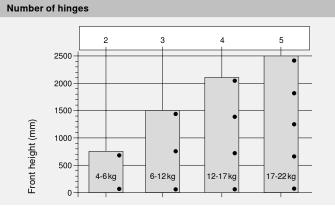


#### **Planning**









The number of hinges depends on the front weight and height.

To achieve good stability, the hinge spacing distance should be as great as possible.

Information on weight and height relates to front widths of 600 mm.

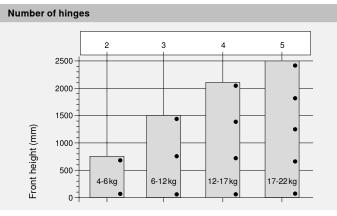


# **Planning**

#### **Recommended positioning** Recommended drilling Recommended drilling Recommendation in the cabinet dimensions - front dimensions - front In high cabinets, a shelf at the 8 8 highest level is the most practical solution. 00 ec <u>©</u> (IO III) <u>□0</u> The inner drawer allows access 1684 from the side. If the inner drawer is 1622 implemented with a higher back, stored goods are prevented from falling down the back. 388 - 00 (OB) The option to position the pull-outs 1234 at different heights within the cabinet guarantees that no items will be too tall to be stored inside. 00 00 . [<u>00</u>] 387 1415 847 The CLIP top 155° hinge without 030 door protrusion allows the cabinet (O e) 387 width to be put to optimal use. 670 460 If the hinges are mounted above the (000) 00 60 pull-outs, the lowest pull-out can be 386 inserted right at the bottom, turning 280 even those last few centimetres into 280 usable storage space. 24\*







The number of hinges depends on the front weight and height.

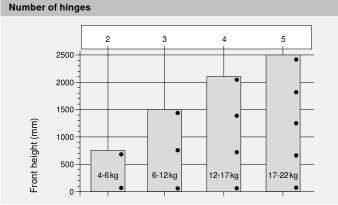
To achieve good stability, the hinge spacing distance should be as great as possible.

Information on weight and height relates to front widths of 600 mm.

# **Planning**

#### **Recommended positioning** Recommended drilling Recommended drilling Recommendation in the cabinet dimensions - front dimensions – front In high cabinets, a shelf at the 8 8 highest level is the most practical solution. 00 ec <u>©</u> (IO III) <u>□0</u> The inner drawer allows access from 1684 the side. If the inner drawer is implemented with a higher back, stored 256 goods are prevented from falling down the back. 1428 - 00 (OB) 320 The option to position the pull-outs at different heights within the cabinet 1108 guarantees that no items will be too tall to be stored inside. 00 00 · [00] 352 756 The CLIP top 155° hinge without 025 door protrusion allows the cabinet (O e) width to be put to optimal use. 320 670 436 If the hinges are mounted above the 00 60 (O 80 pull-outs, the lowest pull-out can be 384 inserted right at the bottom, turning 280 even those last few centimetres into 280 usable storage space.





The number of hinges depends on the front weight and height.

To achieve good stability, the hinge spacing distance should be as great as possible.

Information on weight and height relates to front widths of 600 mm.

Julius Blum GmbH Furniture Fittings Mfg. 6973 Höchst, Austria Tel.: +43 5578 705-0 Fax: +43 5578 705-44

E-mail: info@blum.com

www.blum.com

Our site in the USA is certified to ISO 9001.
Our site in Brazil is certified to ISO 9001 and ISO 14001.







